
INVESTOR PRESENTATION



July 01, 2020



Investor Presentation | Private & Confidential

An ISO 9001:2008 Company | +91 22 2859 9065 | cfo@controlprint.com | www.controlprint.com

DISCLAIMER



This document has been prepared for information purposes only and is not an offer or invitation or recommendation to buy or sell any securities of Control Print Limited ("CPL", "Company"), nor shall part, or all, of this document form the basis of, or be relied on in connection with, any contract or investment decision in relation to any securities of the Company.

This document is strictly confidential and may not be copied, published, distributed or transmitted to any person, in whole or in part, by any medium or in any form for any purpose. The information in this document is being provided by the Company and is subject to change without notice. The Company relies on information obtained from sources believed to be reliable but does not guarantee its accuracy or completeness.

This document contains statements about future events and expectations that are forward-looking statements. These statements typically contain words such as "expects" and "anticipates" and words of similar import. Any statement in this document that is not a statement of historical fact is a forward looking statement that involves known and unknown risks, uncertainties and other factors which may cause our actual results, performance or achievements to be materially different from any future results, performance or achievements expressed or implied by such forward-looking statements. None of the future projections, expectations, estimates or prospects in this document should be taken as forecasts or promises nor should they be taken as implying any indication, assurance or guarantee that the assumptions on which such future projections, expectations, estimates or prospects have been prepared are correct or exhaustive or, in the case of the assumptions, fully stated in the document. The Company assumes no obligations to update the forward-looking statements.

You acknowledge that you will be solely responsible for your own assessment of the market and the market position of the Company and that you will conduct your own analysis and be solely responsible for forming your own view of the potential future performance of the business of the Company.

CONTENT

Company Overview

Synopsis of Financial Performance

Way Forward

Brief Annual Financials

Highlights

Download Latest Investor Presentation from below link

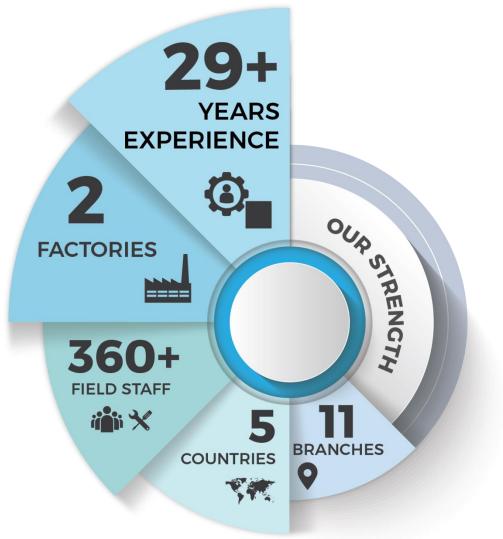
https://www.controlprint.com/wp-content/uploads/Investor-Presentation.pdf

COMPANY OVERVIEW



Control Print has over 29 years of operational experience in the Indian coding and marking industry. With over 360 field staff and two state of the art factories, we are India's strongest and most reliable partner to you our customers.

Our representatives tailor their purchase advice based on your needs as a customer. We are committed to ensuring that with Control Print you the customer will have one less thing to worry about.





BRIEF FINANCIALS

					(Rs. In Cr.)
Particulars	Quarter ended March 2020	Quarter ended December 2019	Quarter ended March 2019	Year ended March 2020	Year ended March 2019
Net sales	46.22	47.42	46.04	194.92	174.6
Gross Profit	26.19	28.24	27.83	114.13	106.27
Gross margin (%)	56.66	59.55	60.45	58.55	60.86
EBITDA	6.11	13.32	14.32	42.95	45.31
EBITDA margin (%)	13.23	28.09	31.11	22.03	25.95
EBIT	3.83	11.04	12.44	33.92	37.88
РВТ	3.54	10.85	12.39	33.06	37.62
PAT	2.86	8.87	9.78	26.63	30.05
Earning Per Share (Rs.)	1.75	5.43	5.99	16.31	18.40
Dividend per Share (Rs.)				8.00*	6.50
Share Capital	16.33	16.33	16.33	16.33	16.33

Investor Presentation | Private & Confidential

An ISO 9001:2008 Company | +91 22 2859 9065 | cfo@controlprint.com | www.controlprint.com



ADJUSTED OPERATIONAL PERFORMANCE

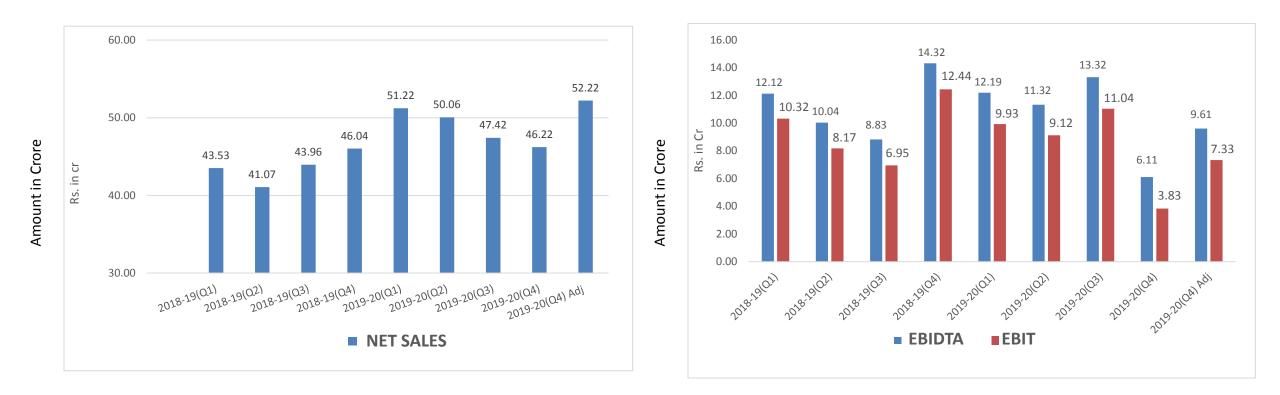
As per our records, we had approved sales orders worth Rs. 600 lakhs uploaded in the system, but they could not be executed inspite of having adequate inventory, as the dispatch of the material was not possible due to National Lockdown. The approved orders, if executed, would have reflected the true operational performance for the quarter and the year, as it would have increased the Revenue and generated additional profits of Rs. 350 lakhs. We have reflected the adjusted figures for some of the key parameters, for a better analysis:

(Figures in Lakhs)	Existing figure	Adjustment Amount	Adjusted figure	Remarks
Revenue Q4	4621	600	5221	YoY growth of 13.4% whereas existing figure showing No growth
Revenue 12 months FY 19-20	19491	600	20091	YoY growth of 15.1% whereas existing figure showing growth of 11.5%
Operational Profit Q4	621	350	971	YoY growth of 33% whereas existing figure showing negative growth of 14.6%
Operational Profit 12 months FY 19-20	3735	350	4085	YoY growth of 23% whereas existing figure showing growth of 12%
Inventory	6322	-250	6072	Inventory days will reduce from 118 days to 113 days
Receivables	4970	200	5170	Receivable days will increase from 84 days to 87 days (assumed 600 lakhs will be added to receivables and 400 lakhs would have been collected so nett impact 200 lakhs)

An ISO 9001:2008 Company | +91 22 2859 9065 | cfo@controlprint.com | www.controlprint.com

SYNOPSIS OF FINANCIAL PERFORMANCE





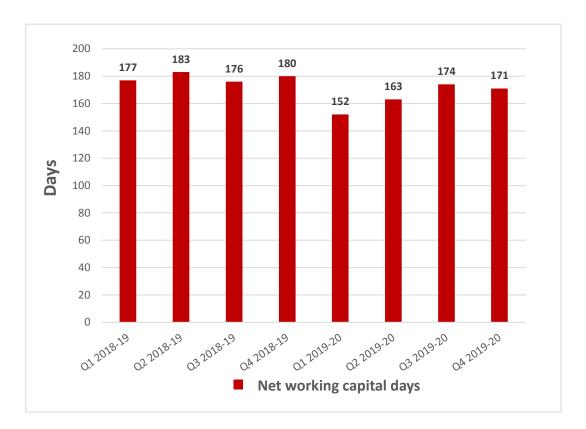
An ISO 9001:2008 Company | +91 22 2859 9065 | cfo@controlprint.com | www.controlprint.com

Investor Presentation | Private & Confidential



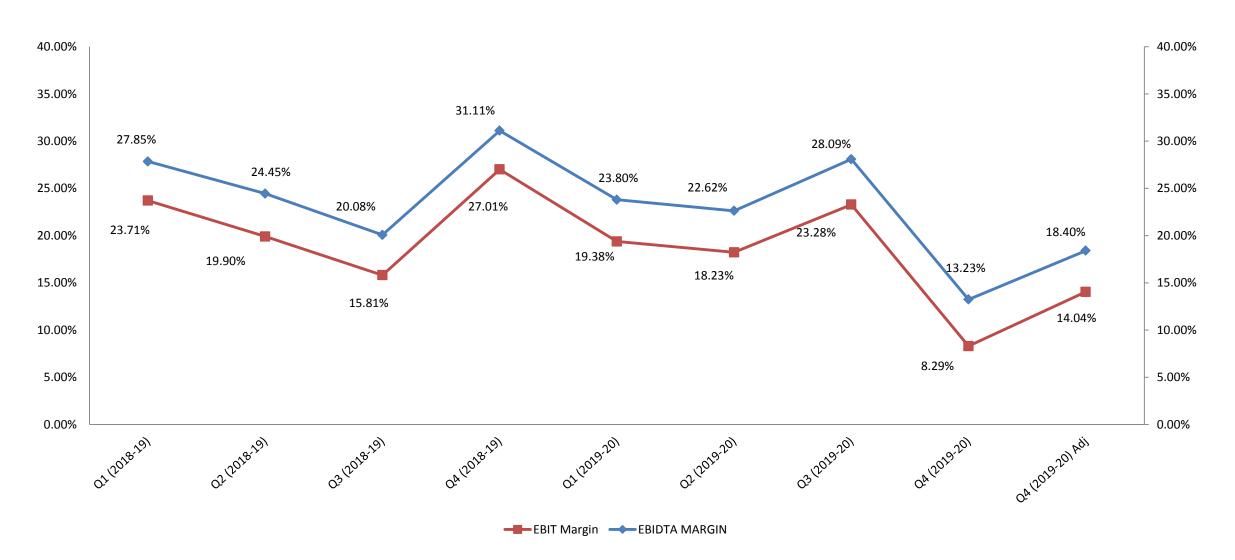
SYNOPSIS OF FINANCIAL PERFORMANCE





SYNOPSIS OF FINANCIAL PERFORMANCE







HIGHLIGHTS

POSITIVE YEAR WITH ESTABLISHED GROWTH



ĒĀ	
語茶	

Revenue Growth

- Revenue Growth of 11.5% in FY (15% considering adjusted figures)
- Good Industrial Production in most of the industries
- Flagship division (CIJ) continues to grow
- Volume growth in printers as well as consumables
- Newly launched products contributing to growth

> Profitability Upside

- Healthy margins with Operational Profits @ 19% and EDITDA @ 22% with scope of improvement
- Higher sale of consumables
- Higher Service Revenue
- Stringent cost control



Positives

- Strong adjusted figures for the FY carrying the momentum to the next FY
- New product launches well accepted by the market
- Multiple verticals delivering results
- Strong free cash flow
- Man, Machine, Material, Finances, Technology are in place to deliver as per business plan

WAY FORWARD



Larger Market

Share with increased IB

Focused marketing plans to capture last mile user

Newly Launched products to deliver exponential growth

> **Replacement Market**, **OEM and Key Accounts** to be the drivers

Higher Consumables Sales with improved industrial production **Mask Division to** contribute from Q2 FY 20-21

Investor Presentation | Private & Confidential



CONTROL PRINT LIMITED

C-106, Hind Saurashtra Industrial Estate, Andheri-Kurla Road, Marol Naka, Andheri (East), Mumbai 400059, India. Phone : +91 22 28599065 / 66938900 | Fax : +91 22 28528272